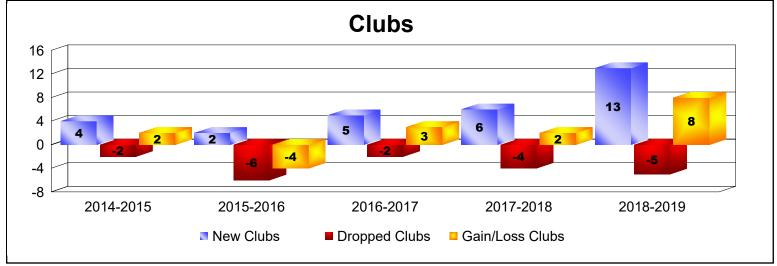
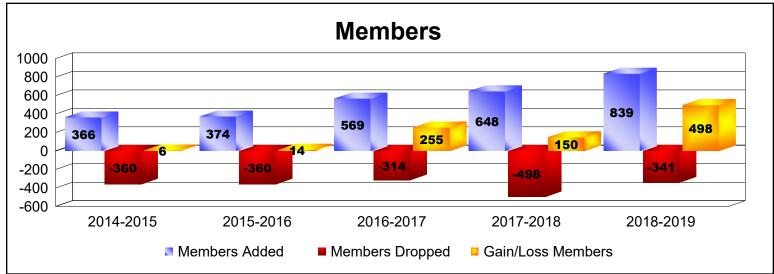
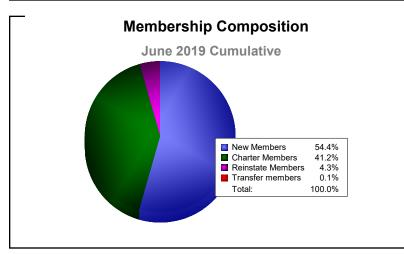
District 318 C

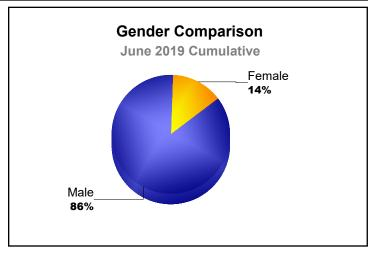
As of June 2019 Cumulative

Year	New Clubs	Dropped Clubs	Gain/ Loss Clubs	New Members	Charter Members	Reinstate Members	Transfer Members	Total Member Added	Total Members Dropped	Gain/ Loss Members
2014-2015	4	-2	2	220	124	16	6	366	-360	6
2015-2016	2	-6	-4	247	110	12	5	374	-360	14
2016-2017	5	-2	3	323	177	59	10	569	-314	255
2017-2018	6	-4	2	428	184	30	6	648	-498	150
2018-2019	13	-5	8	456	346	36	1	839	-341	498
Average	6	-4	2	335	188	31	6	559	-375	185









MBR0065 Page 1 of 1 10/23/2019 1:29:20PM